





HIMALAY SALT BED

Bed with painted in white metal frame, for wellness and relaxing treatments. Provided with motorised height adjustment and heated basin with Himalayan salt (standard equipment), quartz-sand and water pillows optional. Equipped with Led-RGB spotlights with digital controls in glass touch panel.



The information contained in this technical document is correct and accurate to the best of our knowledge, and should therefore be considered reliable. In any case, they cannot imply a guarantee on our part, as certain factors such as the working of the products, are outside our strict control. It is responsibility of the user to verify the suitability of the products for the specific use, as well as the precise and accurate installation in accordance with the guide-lines provided within the instruction manual and according to the current regulation regarding the business and the products of the business and the products of the products of the products of the products. the purpose of the business activity. It should be noted that the packages indicated may vary due to the production efficiency improvement.

This document replaces all previous versions. For further information it is recommended to contact our sales department.





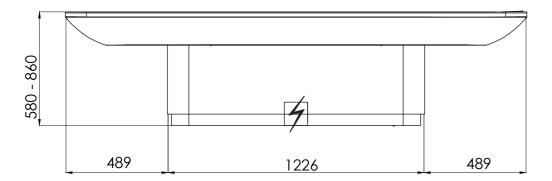
HYMALAY SALT BED N9024

Beds with metal painted frame, provided with heated basin with Himalayan salt (standard equipment), quartz-sand and water pillows




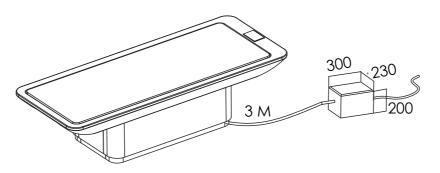


Patents and











Schuko







	c	Λ.	
U.	.o.	А.	

TECHNICAL SPECIFICATION		
BED TYPE	2 MOTORS	
THERMIC COVER INSPECTION	NO	
CAVE LENGHT	4 M	
UPHOLSTERY	//	
ELEVATION RANGE	↑ 58/86 CM - 24 VOLT	

VERSION	YES	NO
MANUAL		*
ELECTRIC	*	

ELECTRIC	
VOLT	110V 240V
ABSORPTION	1150 W
SOCKET	SCHUKO/UK/USA

OPTIONAL	AVAILABLE	NOT AVAILABLE
THERMIC	HEATED BASIN 48 VOLT	
MEMORY FOAM		*
PAPER HOLDER		*
KNEE ROLL		*
TERRY COVER		*
FOOT CONTROL		*
KIT LED	*	
LAMP HOLDER		*
ADJUSTABLE ARMRESTS		*
ADJUSTABLE ARMRESTS + RECLINING HEADREST		*
ADJUSTABLE, ROTATING, AND REMOVABLE ARMRESTS		*
REMOVABLE ARMRESTS		*
ADJUSTABLE, ROTATING, AND REMOVABLE ARMRESTS + RECLINING HEADREST		*

MEASUREMENTS	
MAXIMUM LOAD CAPACITY	200 KG
MEASUREMENTS	→ 220 ~ 92 ↑ 58/86 - CM 210 KG
PACKAGING	PALLET→ 220 \(\sigma\) 92 \(\gamma\) 100 - 250 KG



