pag 1/2










Multi-function armchair with 4 motors for face, body and make-up treatments. Electrical adjustment of: height, backrest, leg rest and tilting (trendelenburg) Mattress is covered in oil- and fire-resistant eco-leather. Tilting pull-out armrests. Removable and adjustable footrest and headrest. Backrest inclination 80°. Face-hole included. Painted steel and ABS frame



The information contained in this technical document is correct and accurate to the best of our knowledge, and should therefore be considered reliable. In any case, they cannot imply a guarantee on our part, as certain factors such as the working of the products, are outside our strict control. It is responsibility of the user to verify the suitability of the products for the specific use, as well as the precise and accurate installation in accordance with the guide-lines provided within the instruction manual and according to the current regulation regarding the purpose of the business activity. It should be noted that the packages indicated may vary due to the production efficiency improvement.

This document replaces all previous versions. For further information it is recommended to contact our sales department.





## ALBAMA M.F. CHAIR N94461

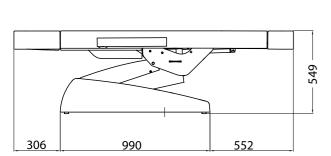
Multi-function armchair with structure in painted steel and ABS. Height, backrest, footrest and tilting (trendelenburg) electrically adjustable. Removable and adjustable footrest and headrest. Backrest inclination 80°. Upholstery: soft touch, fireproof and oil resistant

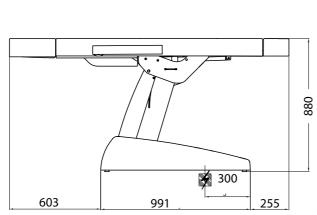


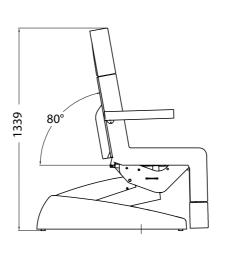


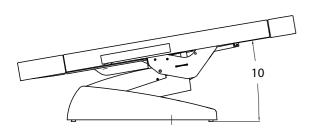
] stents and

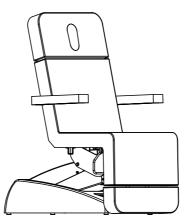
Patents and Certification

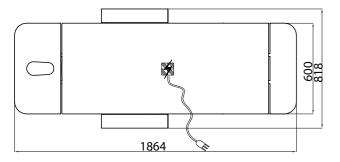














Schuke

Made in Italy	"
IT 020 347 003 57	CE

ALABAMA N9446	
MATR. 2024	

110 - 240 V	200 14
50 - 60 Hz	200 W

<b>Made in Italy</b> IT 020 347 003	<sub>57</sub> (€
ALABAMA THERM N9446T	
MATR. 2024	
110 - 240 V 50 - 60 Hz	300 W







U.K.



116 V

TECHNICAL SPECIFICATION	YES	NO
TYPE	4 MOTORS	
INTEGRATED PEDICURE BASIN		*
PIPELESS		*
FOOTREST		*
RECLINING	*	
ARMRESTS FEATURES	FOLDING AND REMOVABLE	
BACKREST MASSAGE		*
CAVE LENGHT	3	M
UPHOLSTERY	SKAY PVC NILO	

OPTIONAL	YES	NO
HEATING SYSTEM	*	
MEMORY FOAM		*
FACE HOLE	STANDARD EQUIPMENT	
PAPER HOLDER	*	
FOOT-CONTROL SET-UP		*
FOOT-CONTROL	*	
HYDRO (PIPE-FREE) + RGB-LED LIGHT		*
FLOOR DRAINAGE PUMP		*
WALL DRAINAGE PUMP		*
HEADREST PILLOW		*
WHEELS		*
110 V	*	

VERSION	YES	NO
MANUAL		*
ELETTRIC	*	

VOLT	110V/240V MULTI VOLTAGE CONTROL BOX
ABSORPTION	200 W /300 W THERMIC
SOCKET	SCHUKO/UK/USA

MEASUREMENT	
MAXIMUM LOAD CAPACITY	140 KG
MEASUREMENTS	$\rightarrow~186/200~^{<}60/82^{\wedge}55/88~\text{CM}$ - 74 KG
PACKAGING	$PALLET \to 143  ^{\textstyle \nwarrow}  86  ^{\textstyle \uparrow}  125  \text{-}  99 \text{KG}$